

# LTBRZ3-P-G-BL-PH-DC | DATASHEET

# LED bar light with integrated driving electronics, 300 mm length, strobed, green 530 nm, backlight, with horizontal polarizing sheet, with daisy-chain



#### **SPECIFICATIONS**

#### **Lighting specifications**

0 01		
Illumination area width	(mm)	295
Illumination area height	(mm)	25
Emission angle	(°)	backlight
Number of LEDs		12
Light color, peak wavelength		green, 530 nm
Spectral FWHM	(nm)	35.0
Illuminance <sup>1</sup>	(klux)	n.a.
Irradiance <sup>1</sup>	(W/m²)	-
Diffuser		yes
Polarization film		horizontal

#### **Electrical specifications**

Licetifear operinteations		
Supply voltage <sup>2</sup>	(V)	24
Peak power consumption	(W)	100
Operating mode		Strobe
Daisy chain		yes
Max continuous current	(A)	-
Max pulse current	(A)	4
Minimum Ton	(µs)	8
Maximum Ton	(ms)	10
Max duty cycle	(%)	10
Maximum Frequency	(Hz)	1000
Input connector	M12, 5 pins, male	
Output connector	M12, 5 pins, female	
Cables <sup>3</sup>		CBLT020, CBLT021

## **KEY ADVANTAGES**

Integrated constant current driving electronics

**Daisy-chain option** Easily connect up to 6 lights together.

Wide selection 295x25 mm active area. Available in red, white, green blue and Infrared

5-pin M12 connector

Compact lightweight design with reduced thickness (33 mm)

**The LTBRZ3 series** consists of high intensity LED bar lights with integrated constant current driving electronics that can be used in a wide variety of general purpose machine vision applications both as front lights or as backlights.

# **Mechanical specifications**

Width	(mm)	307	
Height	(mm)	66	
Thickness	(mm)	33	
Mass	(g)	400	
Clamping system		4x ø5 holes	

#### **Environment**

Operating temperature	(°C)	0-40
Storage temperature	(°C)	0-50
Operating relative humidity	(%)	20-85, non condensing
IP rating		IP40
Installation		Indoor use only

#### **Eye safety**

Risk group (CEI EN 62471:2010)	Risk group 1
--------------------------------	--------------

<sup>1</sup> Measured at 200 mm for models with lenses. Measured at emitting surface for backlight models.

 $^{\rm 2}$  Tolerance  $\pm$  5 %

<sup>3</sup> Not included. Must be ordered separately

# **COMPATIBLE PRODUCTS**

#### Full list of compatible products available here.




A wide selection of innovative machine vision components.

All product specifications and data are subject to change without notice to improve reliability, functionality, design or other. Photos and pictures are for illustration purposes only. Data are reported by design, actual lens performance may vary due to manufacturing tolerances.




# **INPUT CONNECTOR PINOUT**



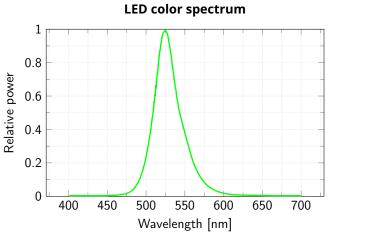
Device side

### **OUTPUT CONNECTOR PINOUT**



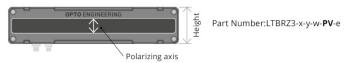
Device side

# **OPTIONAL POLARIZING SHEETS**



Width
OPTO ENGINEERING
Part Number: LTBRZ3-x-y-w-PH-e
Polarizing axis

PV with vertical linear polarizer. Polarizing axis parallel to the active area height.



PH with horizontal linear polarizer. Polarizing axis parallel to the active area width.

All product specifications and data are subject to change without notice to improve reliability, functionality, design or other. Photos and pictures are for illustration purposes only. Data are reported by design, actual lens performance may vary due to manufacturing tolerances.